

## Pride Sunday: June 28th 2020

Following our time together, I invite you to look at the activities below and take part as a family.

## 1) Pride Celebrations:

Today we celebrate Pride Sunday at Redeemer. We celebrate the diversity of our church community, and especially uphold all members of LGBTQ+ community.

This year, Pride month (June) looks very different. But there are still many ways to learn about, celebrate and support the LGBTQ community --- and many geared especially for kids and families!


- Check out Family Pride Fridays, next one is Friday June 26<sup>th</sup> from 12-1pm.

https://www.pridetoronto.com/event/family-pride-fridays-2020-06-26/

- Pride & Diversity Kids' Book Suggestions:

https://www.chapters.indigo.ca/en-ca/books/top-tens/pride-kids/

 Make a rainbow flag or poster and hang out in your window, on your front porch or off your balcony to show your solidarity and love!



## Follow a fun tutorial here:

https://www.youtube.com/watch?v=kAnp-X6lwJU



Or try making rainbow pinecones! All you'll need is a pinecone (or a couple), different colours of paint, a paintbrush and some newspaper (or something similar to cover the work space). Allow your pinecone to dry overnight and then attach a string to hang it up.

## 2) Celebrate your uniqueness!

What makes you unique? What is your favourite sport or hobby? What's your theme song? What do you love to eat? What is something about you that we couldn't tell just by looking?

Create an acrostic poem using your name with words that describe you.
Can be as silly or as serious as you like!

For example:

H – horseback riding

I – ice cream

L - laugh

A – artistic

R – resourceful


Y – yellow


(see template at the end of this document)

- Draw or paint a self portrait. Or trace your body with chalk and fill it with pictures or words that describe you.

I would love to see your artwork and poems!!! Please send me a photo of your creations at <a href="mailto:hkeachie@theredeemer.ca">hkeachie@theredeemer.ca</a>

3) Please feel free to print out the following sheets and colour and/or decorate them!





(CC) BY-NC-SA

LEIAHMJANSEN.COM

[ ]	
	-